

BOSTON/NEW ENGLAND CATALOG

WWW.KEYSTONEHARDSCAPES.COM







Just imagine the possibilities...

A backyard sanctuary to relax and recharge, a gathering space to entertain family and friends, a stunning driveway and walkways to make a great first impression... every day Keystone Hardscapes helps turn dreams like these into realities.

At Keystone Hardscapes, we are committed to providing unrivaled product selection, quality and customer service. Since the 1980s, our products have been installed in thousands of residential and commercial properties. Our innovative and versatile paving, wall and outdoor living elements continue to be favorites of homeowners, contractors, designers and developers alike.

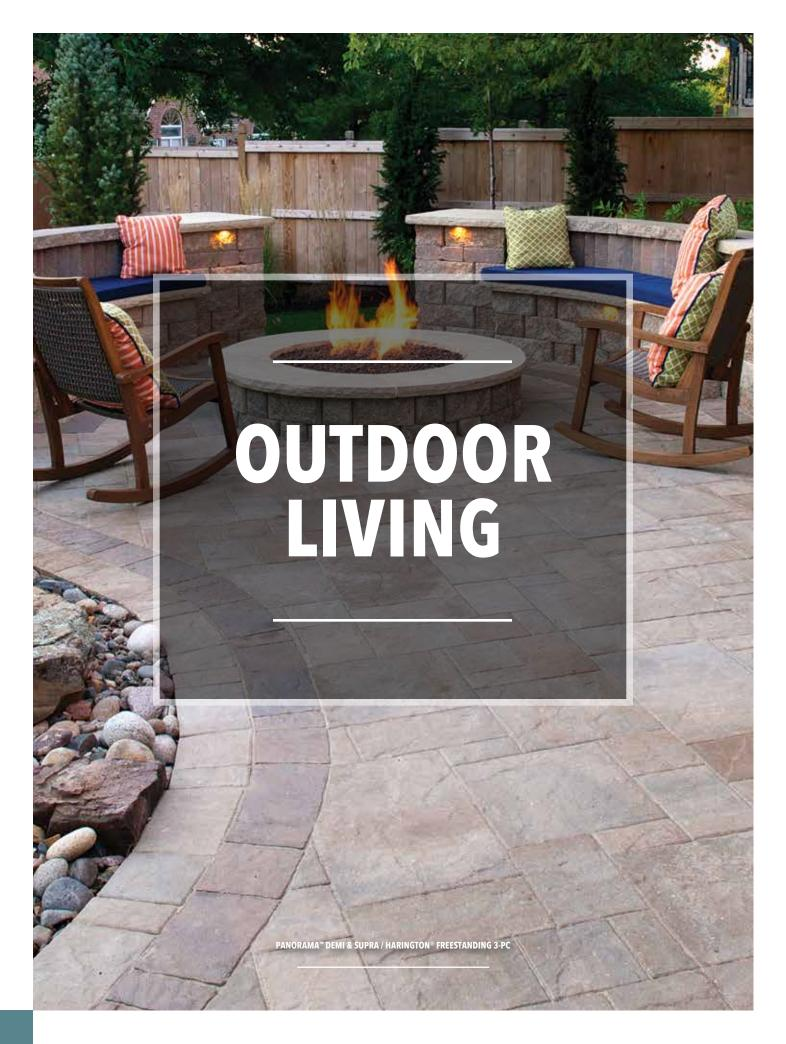
Keystone Hardscapes is where beauty and functionality meet; where outdoor dreams come to life.


Locally made products, nationally trusted brand. No need to put off until tomorrow what we can build together today. Trust us to help transform your residential or commercial property.

www.keystonehardscapes.com












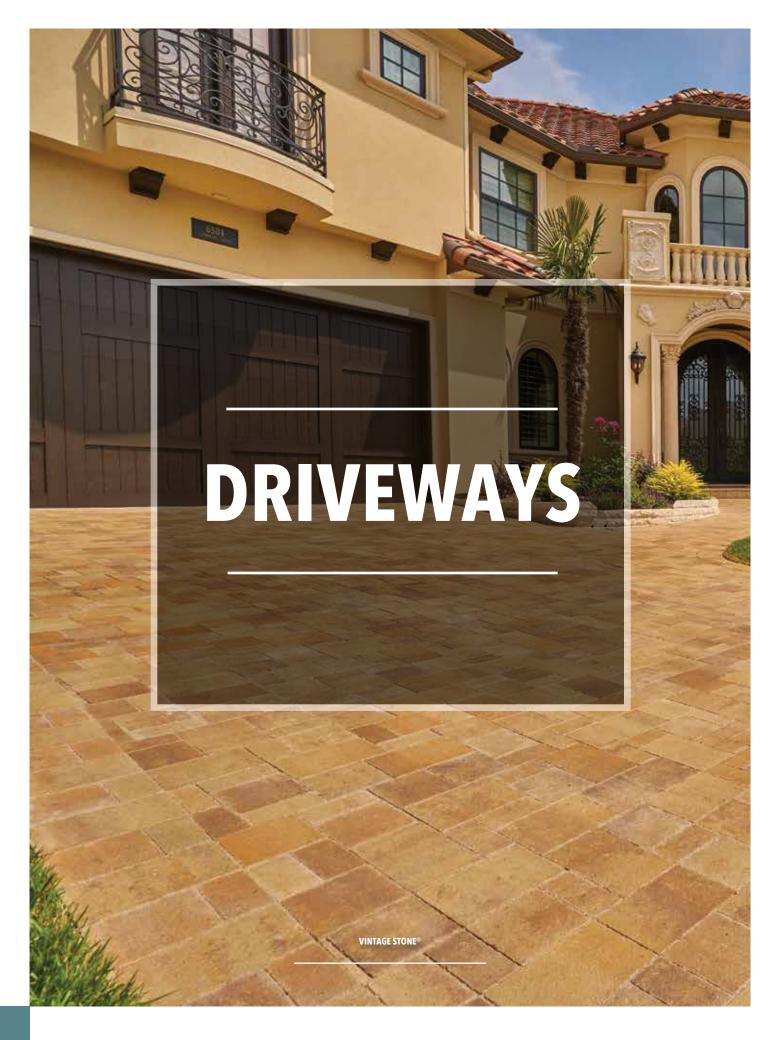















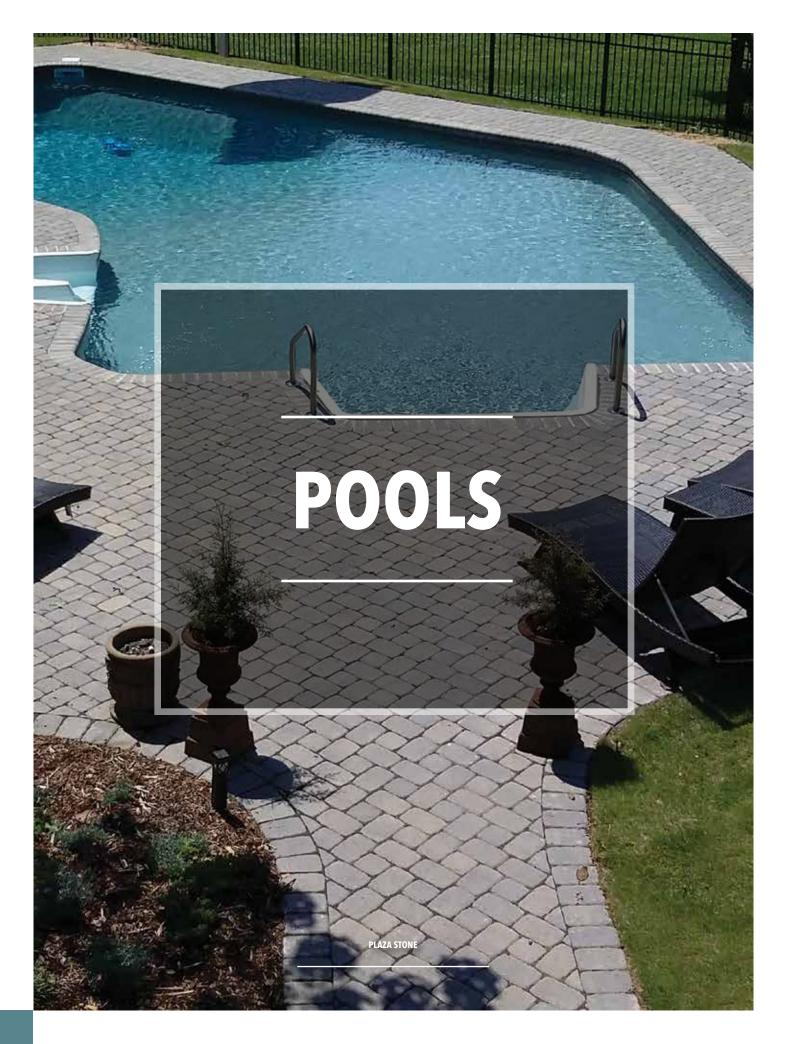


































ECO-ENVIRO STONE[™] 5x10

Eco-Enviro Stone is the sustainable solution for permeable pavements; effectively combining the aesthetics requirements of segmental paving and the function of permeable pavement. Its interlocking joint and micro-chamfered top edge deliver unequaled permeable paver performance, helping to meet current EPA stormwater regulations and LEED certification.





AVAILABLE COLORS



Granite Blend

INSTALLATION PATTERN



SPECIFICATIONS

	HEIGHT	DIMENSIONS	WEIGHT	STONES/PALLET	PALLET WT.	STONES/SQ.FT.	SQ.FT./PALLET	PRODUCT NO.
Eco-Enviro Stone 5x10	80mm	5"W x 10"L x 31/8"H	12.9 lbs	280	3,634 lbs	2.86	98	#680

Colors printed here are as true a match as the printing process will allow. For best matching results, please refer to actual samples. SPECIAL ORDER - 20 PALLET MINIMUM



GRASSTONE™ II

Grasstone II is a versatile surface stabilization product used for both sloped and horizontal applications. The Grasstone II grid paver provides a sustainable solution to surface erosion, allowing infiltration of water and the ability to establish vegetation. Grasstone II reinforces grass areas by providing a concrete matrix support combined with topsoil and vegetative cover. This system can provide substantial pavement strength to minimize rutting and create a suitable platform for intermittent vehicular use. Grasstone II has been used extensively for vegetated fire lane pavements when designed and constructed according to conventional pavement design.



AVAILABLE COLORS



Pewter

INSTALLATION PATTERN



SPECIFICATIONS

	HEIGHT	DIMENSIONS	WEIGHT	STONES/PALLET	PALLET WT.	STONES/SQ.FT.	SQ.FT./PALLET	PRODUCT NO.
Grasstone II	80mm	23%"W x 15¾"L x 3½"H	56 lbs	32	1,920 lbs	2.6	84	#189

Colors printed here are as true a match as the printing process will allow. For best matching results, please refer to actual samples.





ECO-VENETIAN® Combo

The Eco-Venetian Combo's larger scale lends itself to stately residential settings and more expansive commercial applications. Its modular square and rectangular shapes combine with a nature-inspired cleft surface to create a permeable paver treatment with stunning aesthetic and environmental results. This texture resembles stone facing and invokes a more natural convention.





AVAILABLE COLORS

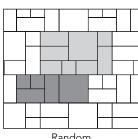




Cape Cod Blend

Granite Blend

INSTALLATION PATTERNS



Random

SPECIFICATIONS

			HEIGHT	DIMENSIONS	WEIGHT	STONES/PALLET	STONES/SQ.FT.	PALLET WEIGHT	SQ.FT./PALLET	PRODUCT NO.
Bundled	g	5x5	80mm	5"W x 5"L x 31/8"H	6.5 lbs	80	5.78	3,128lbs	84	#682
	nudle	5x10	80mm	5"W x 10"L x 31/8"H	12.9 lbs	136	2.88			
	m [10x10	80mm	10"W x 10"L x 31⁄8"H	25.8 lbs	32	1.44			

Colors printed here are as true a match as the printing process will allow. For best matching results, please refer to actual samples.



ADIRONDACK - Tumbled

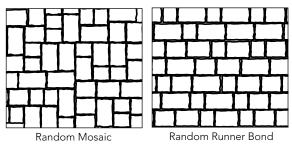
This captivating series features the historic combination of square and rectangular modules working in tandem to create a random segmental paving surface. A unique cast edge treatment and textured surface replicate the feel of Old World cobble paving. These paving stones are strong and durable enough for residential as well as commercial applications.



AVAILABLE COLORS




INSTALLATION PATTERNS



SPECIFICATIONS

		HEIGHT	DIMENSIONS	WEIGHT	STONES/PALLET	PALLET WT.	SQ.FT./PALLET	PRODUCT NO.
Bundled	Small Rectangle - A	60mm	5½"W x 4 ¹¹ /16"L x 2¾"H	5.1 lbs	100		105	#504 (Tumbled)
	Medium Rectangle - B	60mm	5½"W x 6 ¹¹ /16"L x 2¾"H	7.2 lbs	70	2,940 lbs		
	Large Rectangle - C	60mm	5½"W x 7 ¹³ /16"L x 2¾"H	8.4 lbs	120			
	X-Large Rectangle - D	60mm	5½"W x 9%"L x 2%"H	10 lbs	100			

Colors printed here are as true a match as the printing process will allow. For best matching results, please refer to actual samples.



BULLNOSE

Bullnose pavers are the perfect solution for stair treads, pool edging or to provide a soft rounded edge on a garden wall.



AVAILABLE COLORS








Antique Grey

Butternut

Hickory Blend


SPECIFICATIONS

	HEIGHT	DIMENSIONS	LAYERS/PALLET	WEIGHT	STONES/PALLET	PALLET WT.	STONES/SQ.FT.	SQ.FT./PALLET	PRODUCT NO.
Bullnose	60mm	6"W x 12"L x 2%"H	4	11 lbs	208	2,375 lbs	2	103	#LBW6



CITYSTONE[™] **Demi & Supra**

Offering all the features of the original Panorama[™] paver with a sleek contemporary look, CityStone combines the look of a natural stone with the ease of installation that interlocking pavers offer. Let this six-piece CityStone series bring your next hardscape design to life with sophistication and style. CityStone Demi & Supra can also be installed as stand-alone three-piece paving systems.



AVAILABLE COLORS





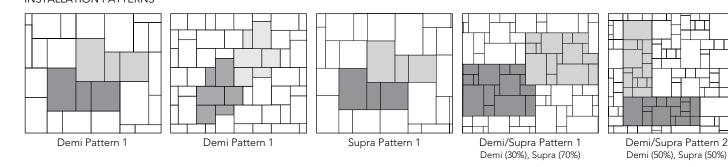


Boston Blend

Cape Cod Blend

Granite Blend

INSTALLATION PATTERNS



SPECIFICATIONS

DEMI

		HEIGHT	DIMENSIONS	WEIGHT	STONES/PALLET	PALLET WT.	STONES/SQ.FT.	SQ.FT./PALLET	PRODUCT NO.
ō	4x8	60mm	4"W x 8"L x 2%"H	6 lbs	80				
nudle	8x8	60mm	8"W x 8"L x 2%"H	12 lbs	80	2,884 lbs	2.33	103	#363
Ē [8x12	60mm	8"W x 12"L x 2%"H	18 lbs	80				

SUPRA

(Recommended for Non-vehicular Applications)

		HEIGHT	DIMENSIONS	WEIGHT	STONES/PALLET	PALLET WT.	STONES/SQ.FT.	SQ.FT./PALLET	PRODUCT NO.
٦	8x16	60mm	8"W x 16"L x 2%"H	24 lbs	20				
nudle	16x16	60mm	16"W x 16"L x 2%"H	48 lbs	20	2,884 lbs	0.58	103	#364
<u> </u>	16x24	60mm	16"W x 24"L x 2%"H	72 lbs	20		•		

Colors printed here are as true a match as the printing process will allow. For best matching results, please refer to actual samples.

PAVERS



COLONY COBBLE® - Tumbled

The Colony Cobble product provides a nostalgic appeal for both residential and commercial environments. The textured surface expresses an aged and weathered appearance suitable for most trafficked pavements. The products running bond pattern conveys a tradition of Colonial architecture and complements any paving treatment. The four individual components merge to create the right and proper appeal. Distinctive in its look, the Colony Cobble is long-established in its allure.

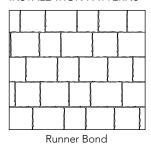


AVAILABLE COLORS



Granite Blend

INSTALLATION PATTERNS



SPECIFICATIONS

		HEIGHT	DIMENSIONS	WEIGHT	STONES/PALLET	PALLET WT.	STONES/SQ.FT.	SQ.FT./PALLET	PRODUCT NO.
	Small Rectangle	60mm	5"W x 5%"L x 2%"H	5.25 lbs					
dled	Square	60mm	5%"W x 5%"L x 2%"H	5.85 lbs	440	3.248 lbs	1 set = 1sq.ft.	116	#401T
Bun	Large Rectangle	60mm	5%"W x 6%"L x 2%"H	6.50 lbs	440	3,246 105	1 Set = 15q.it.	110	(Tumbled)
	Giant	60mm	5%"W x 7½"L x 2%"H	7.50 lbs					



HOLLAND STONE

With the renowned durability of interlocking pavers, Holland Stone offers the Old World charm of a simple paver shape. The rectangular shape of Holland Stone can be installed in a number of fascinating patterns to produce simple or intricate designs. Mix these patterns with any of the available standard colors or combination of colors to maximize almost unlimited design potential.



AVAILABLE COLORS











Antique Terra Cotta Blend

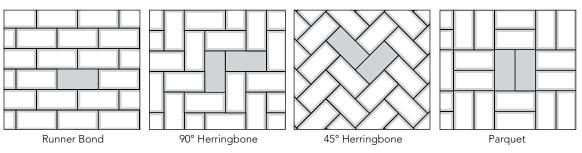
Cape Cod Blend

Charcoal

Granite Blend

ite Blend Oaks Blend

INSTALLATION PATTERNS




SPECIFICATIONS

	HEIGHT	DIMENSIONS	WEIGHT	STONES/PALLET	PALLET WT.	STONES/SQ.FT.	SQ.FT./PALLET	LINEAR FT./PALLET	PRODUCT NO.
Holland Stone	60mm	37/8"W x 7 ¹³ /16"L x 2 ³ /8"H	6 lbs	480	2,884 lbs	4.66	103	314.9	#217



PANORAMA[™] Demi & Supra

Panorama Demi & Supra combine the look of a natural stone with the ease of installation that interlocking pavers offer. Let this six-piece Panorama Series bring your next hardscape design to life with sophistication and richness. Panorama Demi & Supra can also be installed as stand-alone three-piece paving systems.



AVAILABLE COLORS





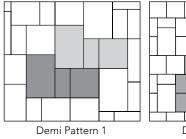


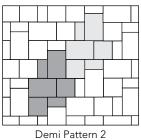
Boston Blend

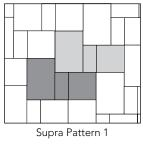
Cape Cod Blend

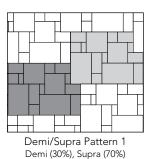
Granite Blend

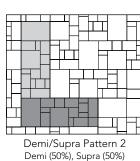
INSTALLATION PATTERNS











SPECIFICATIONS

DEMI

		HEIGHT	DIMENSIONS	WEIGHT	STONES/PALLET	PALLET WT.	STONES/SQ.FT.	SQ.FT./PALLET	PRODUCT NO.
9	4x8	60mm	4"W x 8"L x 2%"H	6 lbs	80				
nndle	8x8	60mm	8"W x 8"L x 2%"H	12 lbs	80	2,884 lbs	2.33	103	#367
В	8x12	60mm	8"W x 12"L x 2%"H	18 lbs	80				

SUPRA

(Recommended for Non-vehicular Applications)

		HEIGHT	NOMINAL DIMENSIONS	WEIGHT	STONES/PALLET	PALLET WT.	STONES/SQ.FT.	SQ.FT./PALLET	PRODUCT NO.
р	8x16	60mm	8"W x 16"L x 2%"H	24 lbs	20				
nudle	16x16	60mm	16"W x 16"L x 2%"H	48 lbs	20	2,884 lbs	0.58	103	#368
m m	16x24	60mm	16"W x 24"L x 2%"H	72 lbs	20				



PLAZA STONE

Plaza Stone is a timeless paving stone with an impressionistic embossed surface profile. It creates a gentle and warm effect by combining soft curved edges with rectangular and square stones. Plaza Stone is available in many colors to accommodate the most discriminating tastes. Plaza Stone uses large-scale patterns to create interest and drama for commercial landscaping, while the stone's texture and pattern harmonize with surrounding buildings and site furnishings.





#646 - 6x6

#606 - 6x9

AVAILABLE COLORS











Boston Blend

Cape Cod Blend

Charcoal

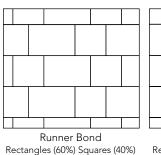
Fieldstone Blend

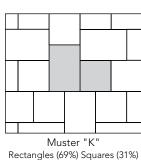
Granite Blend

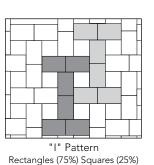


Oaks Blend

INSTALLATION PATTERNS







SPECIFICATIONS

	HEIGHT	DIMENSIONS	WEIGHT	STONES/PALLET	PALLET WT.	STONES/SQ.FT.	SQ.FT./PALLET	LINEAR FT./PALLET	PRODUCT NO.
6x6	60mm	5 ⁷ /16"W x 5 ⁷ /16"L x 2 ³ /8"H	6.0 lbs	480	2,800 lbs	4.8	100	217.5	#646
6x9	60mm	5 ⁷ /16"W x 8 ³ /16"L x 2 ³ /8"H	8.9 lbs	300	2,660 lbs	3.2	95	204.7	#606



PLAZA STONE Circle

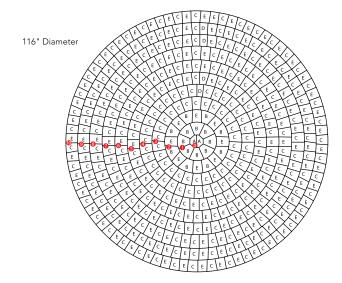
Dramatic circular patterns are easy to achieve with the multi-shape Plaza Stone Circle. The circle pack comes with several pieces including a center paver, large circle wedge, small circle wedge, small rectangle, and large rectangle. Combine the Plaza Stone Circle with any other Plaza Stone paver to extend the visual impact and appeal of your project.



AVAILABLE COLORS



INSTALLATION PATTERNS



SPECIFICATIONS

		HEIGHT	DIMENSIONS	WEIGHT	STONES/PALLET	PALLET WT.	STONES/SQ.FT.	SQ.FT./PALLET	PRODUCT NO.
	Center - A	60mm	5½"W x 2 ¹¹ /16"L x 2¾"H	2.3 lbs	10				
٥	Wedge - B	60mm	5½"W x 6½16"L x 2¾"H	6.5 lbs	20				
Bundle	Trap - C	60mm	5½"W x 4½16"L x 2¾"H	4.8 lbs	280	2,352 lbs	6.7	84	#637
	Twinkie - D	60mm	5½"W x 2 ¹¹ /16"L x 2¾"H	2.8 lbs	10				
	¾ Square - E	60mm	5½"W x 4½"L x 2¾"H	4.3 lbs	220				



VENETIAN® - Tumbled

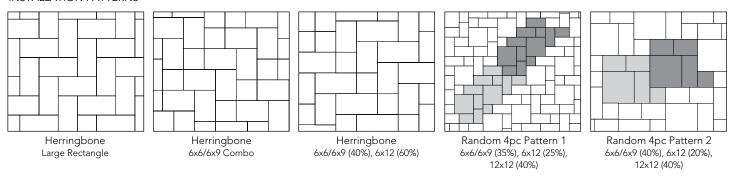
A uniquely attractive cleft surface sets Venetian apart from ordinary pavers. This texture allows for a dynamic interaction with sunlight and evokes the timeless beauty of flagstone. The larger scale of Venetian pavers lends itself to both stately residential settings and more expansive commercial applications.



AVAILABLE COLORS



INSTALLATION PATTERNS



SPECIFICATIONS

		HEIGHT	DIMENSIONS	WEIGHT	STONES/PALLET	PALLET WT.	STONES/SQ.FT.	SQ.FT./PALLET	LINEAR FT./PALLET	PRODUCT NO.
dled	6x6	60mm	5%"W x 5%"L x 2%"H	6.7 lbs	100	2,660 lbs	4	95	196.9	#267T
Bun	6x9	60mm	5%"W x 8%"L x 2%"H	10.0 lbs	200	2,000 105	2.7	93	190.9	(Tumbled)
	6x12	60mm	5%"W x 11 ¹³ /16"L x 2%"H	13.4 lbs	200	2,680 lbs	2	96	196.9	#269T (Tumbled)
	12x12	60mm	11 ¹³ /16"W x 11 ¹³ /16"L x 2%"H	26.9 lbs	120	3,228 lbs	1	120	118.1	#270T (Tumbled)



VENETIAN® 12x18 - Tumbled

From expansive courtyards to intimate patios, Venetian 12x18 provides outstanding scale and grace to hardscape designs. This large-format paver, with its nature-inspired surface texture and proprietary edge profile, combine for an exciting addition to our Venetian line.



AVAILABLE COLORS









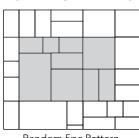
Antique Terra Cotta

Boston Blend

Cape Cod Blend

Granite Blend

INSTALLATION PATTERNS



Random 5pc Pattern 6x6/6x9 (17%), 6x12 (25%), 12x12 (33%), 12x18 (25%)

SPECIFICATIONS

	HEIGHT	DIMENSIONS	WEIGHT	STONES/PALLET	PALLET WT.	STONES/SQ.FT.	SQ.FT./PALLET	PRODUCT NO.
12x18	60mm	11¾"W x 17%"L x 2%"H	40.6 lbs	60	2,436 lbs	.67	90	#265T (Tumbled)



VINTAGE STONE® - Tumbled

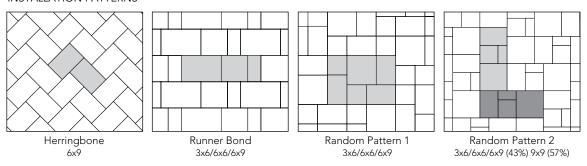
The Vintage Stone product line offers scale, color, and modular design options for a unique pavement expression. The truly random pattern of Vintage Stone creates an almost infinite number of impression possibilities, making it one of the most popular design elements for pavements today. Add the Giant Vintage Stone to open up a larger scale for more elegant designs.



AVAILABLE COLORS



INSTALLATION PATTERNS



SPECIFICATIONS

		HEIGHT	DIMENSIONS	WEIGHT	STONES/PALLET	PALLET WT.	SQ.FT./PALLET	LINEAR FT./PALLET	PRODUCT NO.
٥	3x6	60mm	2%"W x 5 ¹³ /16"L x 2%"H	3.5 lbs	160				
Bundled	6x6	60mm	5 ¹³ /16"W x 5 ¹³ /16"L x 2 ³ /8"H	6.7 lbs	160	3,248 lbs	116	271.7	#293T (Tumbled)
-	6x9	60mm	5 ¹³ /16"W x 8¾"L x 2¾"H	10.1 lbs	160				
	6x6	60mm	5 ¹³ /16"W x 5 ¹³ /16"L x 2%"H	6.7 lbs	480	3,010 lbs	115	232.5	#285T (Tumbled)
	6x9	60mm	5 ¹³ /16"W x 8 ³ /4"L x 2 ³ /8"H	10.1 lbs	250	2,520 lbs	90	182.3	#292T (Tumbled)
	9x9	60mm	8¾"W x 8¾"L x 2%"H	15.4 lbs	200	3,080 lbs	110	145.8	#280T (Tumbled)








REGAL STONE PRO® - Medley

The Regal Stone Pro - Medley is a proven solution for commercial and residential applications. Featuring a dependable and easy rear lip installation, Regal Stone Pro creates an attractive and cost-effective solution for architects, engineers and contractors. Scored and straight split units combine to achieve the beauty of a three-piece stone system with the efficiencies of a single unit installation.



AVAILABLE COLORS





Cape Cod Blend

Dark Granite Blend

SPECIFICATIONS

			HEIGHT	WIDTH	DEPTH	WEIGHT	UNITS/PALLET	PALLET WT.	FACE FT./PALLET	BATTER	PRODUCT NO.
70	Left So	core	8"	18"	12"	80 lbs					
	5110	ight	8"	18"	12"	80 lbs	32	2,560 lbs	32	7.1°	#888
ā	Right So	core	8"	18"	12"	80 lbs					

8" Straight Corner unit available on page 77.



REGAL STONE PRO® - RockFace

A full one-square-foot face complemented by a natural texture makes the Regal Stone Pro - RockFace a beautiful addition to any landscape. Behind the handsome, rugged exterior is a hollow core that lightens the unit for easy handling and installation. Rear lip installation and engineering innovation make Regal Stone Pro the right choice for even the most challenging wall designs.



AVAILABLE COLORS







Cape Cod Blend

Dark Granite Blend

Sandstone Blend

SPECIFICATIONS


	HEIGHT	WIDTH	DEPTH	WEIGHT	UNITS/PALLET	PALLET WT.	FACE FT./PALLET	BATTER	PRODUCT NO.
RockFace	8"	18"	12"	80 lbs	32	2,880 lbs	32	7.1°	#818

8" Straight Corner unit available on page 77.



HARINGTON® 3-pc

The Harington 3-pc retaining wall system evokes the texture and look of natural stone, making a striking architectural statement. The hand-hewn facing creates a stone-like appearance while the rear lip eliminates setback and alignment issues to speed construction. Available in blended earth tone colors, these retaining wall units are a reliable, easy-to-install alternative to natural stone walls.



AVAILABLE COLORS



SPECIFICATIONS


		HEIGHT	WIDTH	DEPTH	WEIGHT	UNITS/PALLET	PALLET WT.	FACE FT./PALLET	BATTER	PRODUCT NO.
р	Small	6"	6"	12"	28 lbs	20				#876
nudle	Medium	6"	12"	12"	51 lbs	20	3,140 lbs	30	10.6°	
西	Large	6"	18"	12"	78 lbs	20				

6" Straight Corner unit available on page 77.



HARINGTON® FREESTANDING 3-pc

The Harington Freestanding 3-pc wall is crafted with earthen colors and rough-hewn texture making it a top choice for freestanding walls. The units are available in three different sizes, giving wall appearance a more random natural look. Create curved or straight freestanding walls in addition to columns, outdoor kitchens and fire features with this versatile system.



AVAILABLE COLORS





Cape Cod Blend

Granite Blend

SPECIFICATIONS


			HEIGHT	WIDTH	DEPTH	WEIGHT	UNITS/PALLET	PALLET WT.	FACE FT./PALLET	PRODUCT NO.
р	5	Small	6"	6"/4"	9"	20 lbs	16			
1	nugle	Medium	6"	12"/10"	9"	45 lbs	16	2,160 lbs	22	#889
(<u> </u>	Large	6"	18"/16"	9"	70 lbs	16			

6" Straight Corner unit available on page 77.



KEYSTONE COUNTRY MANOR®

Gravity retaining walls up to 3' in height*, free-standing walls, outdoor kitchens, fireplaces, fire pits, benches and more... with Keystone Country Manor the design possibilities are almost endless. The most versatile wall system on the market, Country Manor combines the Old World charm of a hand-laid stone wall with unsurpassed design versatility via its unique units (three finished sides) and use of Keystone's interlocking pin system.



*Retaining walls higher than 3' can be reached with proper engineering and the use of geosynthetic reinforcement.

AVAILABLE COLORS





Cape Cod Blend

Granite Blend

SPECIFICATIONS

		HEIGHT	WIDTH	DEPTH	WEIGHT	UNITS/PALLET	PALLET WT.	FACE FT./PALLET	BATTER	PRODUCT NO.		
p	Small	6"	6"/4"	10"	22 lbs	72			0°	#KSCMWCCB (Cape Cod Blnd)		
Bundled	Medium	6"	12"/10"	10"	49 lbs		72	72	72 3	3,016 lbs	32 (approx)	(middle pin) 9.5°
ш	Large	6"	16"/14"	10"	63 lbs				(outside pin)	(Granite Blnd)		
	Cap	3"	12"/10"	11"	30 lbs	96	2,880 lbs	88 L.F.	n/a	#KSCMCCCB (Cape Cod Blnd)		
										#KSCMCGB (Granite Blnd)		



REGAL STONE® - Straight

Regal Stone - Straight is the perfect solution for retaining walls up to four feet high. The rear lip facilitates construction and ensures proper alignment and a precise setback. This unit is available in the classic straight face style, as well as three distinctive color blends.



AVAILABLE COLORS







Boston Blend

Cape Cod Blend

Granite Blend

SPECIFICATIONS

	HEIGHT	WIDTH	DEPTH	WEIGHT	UNITS/PALLET	PALLET WT.	FACE FT./PALLET	BATTER	PRODUCT NO.
Straight	6"	161/5"	12"	72 lbs	45	3,240 lbs	31.5	10.6°	#822

6" Straight Corner unit available on page 77.



RUMBLED WALLTM

Rumbled Wall provides rustic building blocks for do-it-yourself hardscape projects. Its weathered appearance offers a natural look and feel, adding texture and depth to raised planting beds, fire pits, columns, and seatwalls.



AVAILABLE COLORS







Antique Terra Cotta

Cape Cod Blend

Granite Blend


SPECIFICATIONS

	HEIGHT	WIDTH	DEPTH	WEIGHT	UNITS/PALLET	PALLET WT.	FACE FT./PALLET	PRODUCT NO.
Rumbled Wall	4"	16"	8"	41 lbs	70	2,870 lbs	31	#519



STONEGATE®

Reminiscent of the walls found scattered throughout the European countryside, Keystone's Stonegate features a smooth, weathered stone appearance. Both a backyard and structural solution, Stonegate's refined look combines with unsurpassed design versatility to make it the product of choice for outdoor living projects, freestanding and retaining walls*.



*Retaining walls higher than 3' can be reached with proper engineering and the use of geosynthetic reinforcement.

AVAILABLE COLORS





Cape Cod Blend

Granite Blend


SPECIFICATIONS

		HEIGHT	WIDTH	DEPTH	WEIGHT	UNITS/PALLET	PALLET WT.	FACE FT./PALLET	BATTER	PRODUCT NO.	
٥	Small	6"	6"/4"	10"	22 lbs	72 3			0°	#KSSGWCCB (Cape Cod Blnd)	
Bundle	Medium	6"	12"/10"	10"	49 lbs		72	3,016 lbs	32 (approx)	(middle pin) 9.5°	#KSSGWGB
	Large	6"	16"/14"	10"	63 lbs				(outside pin)	(Granite Blnd)	
	Сар	3"	12"/10"	11"	30 lbs	96	2,880 lbs	88 L.F.	n/a	#KSSGCCB (Cape Cod Blnd) #KSSGCGB (Granite Blnd)	



VISAGE®

Gravity walls up to 3' in height, planters, columns, fire pits and more; what do you want to build today? The 2-piece Visage wall system is quickly becoming a favorite of homeowner and contractor alike for its ability to deliver stunning aesthetics, design flexibility and simple installation.



AVAILABLE COLORS



Tan Brown


SPECIFICATIONS

		HEIGHT	WIDTH	DEPTH	WEIGHT	UNITS/PALLET	PALLET WT.	SQ. FT./PALLET	BATTER	PRODUCT NO.
dled	Unit 1	6"	16"/12"	8"	42 lbs	60	3,920 lbs	40 (approx)	0° (middle pin)	#KSVWET
Bun	Corner	6"	16"/14"	8"	44 lbs	00	3,920 105	40 (арргох)	7.1° (outside pin)	
	Сар	3"	8"	10"	19 lbs	128	2,560 lbs	85 L.F.	n/a	#KSVCET



WALL CAPS & CORNERS

Add the perfect finishing touch of architectural detail with a wall cap. The smaller scale of the cap combines with the larger scale wall unit to give the completed installation a distinctive and unique appearance. The straight corner provides the benefits of constructibility and design versatility.



AVAILABLE COLORS - Cap Units



AVAILABLE COLORS - Corner Units



SPECIFICATIONS

	HEIGHT	WIDTH	DEPTH	WEIGHT	UNITS/PALLET	PALLET WT.	LINEAR FT./PALLET	PRODUCT NO.
3" Rectangle	3"	18"	13½"	58 lbs	48	2,784 lbs	72	#110819
3" Rectangle (double split)	3"	18"	10½"	50 lbs	64	3,200 lbs	96	#110820
6" Straight Corner	6"	18"	9"	78 lbs	40	3,120 lbs	45 (face feet)	#110894
8" Straight Corner	8"	18"	9"	104 lbs	40	4,160 lbs	60 (face feet)	# 110865







RUMBLESTONE® COLLECTION

Reminiscent of our fondest childhood toys, the innovative RumbleStone collection provides a set of rustic building blocks for your outdoor hardscape projects. Whether your project is simple or complex, large or small, RumbleStone's possibilities for creative expression are as limitless as your inner child's imagination. The four tumbled RumbleStone sizes can be assembled in an endless variety of configurations and orientations. In addition to simple running bond patterns, the stones can be easily stacked with insets, moved forward and backward, horizontally and vertically, for more aesthetically pleasing visual relief and texture. What will you create?









AVAILABLE COLORS



Greystone

Round Fire Pit



PRODUCT	PIECES PER PROJECT
Mini	36
Traps	36

Contact your local representative for options on inserts and grates available.

Square Fire Pit



PRODUCT	PIECES PER PROJECT
Mini	24
Medium	12
Large	24

Contact your local representative for options on inserts and grates available.

SPECIFICATIONS

	NOMINAL DIMENSIONS	WEIGHT	STONES/PALLET	PALLET WT.	PRODUCT NO.
Mini	3½"W x 7"D x 1¾"H	3.37 lbs	576	1,944 lbs	#913
Medium	7"W x 7"D x 3½"H	13.5 lbs	144	1,944 lbs	#917
Large	10½"W x 7"D x 3½"H	20.2 lbs	96	1,979 lbs	#919
Trapezoid	6½/10¼"W x 7"D x 3½"H	16.15 lbs	120	1,938 lbs	#923



FIREPLACE KITS

Simple construction and quick assembly. The fireplace kits includes everything you need to create a bold addition to any outdoor entertainment area.

Fireplace Kit RUMBLESTONE®

AVAILABLE COLORS



Greystone



SPECIFICATIONS

PRODUCT	NOMINAL DIMENSIONS	PIECES PER PROJECT	PRODUCT NO.
RumbleStone Fireplace Kit	84"W x 94½"H	2 pallets of RumbleStone Large, 2 pallets of RumbleStone Medium, 1 pallet of RumbleStone Mini, 1-firebox, 1-custom fit 21" log grate designed to burn wood logs, 1-14" chimney, and 24 tubes of polyurethane adhesive	#53334

Fireplace Kit RUMBLED WALL™

AVAILABLE COLORS



Antique Terra Cotta



Cape Cod Blend



Granite Blend



SPECIFICATIONS

PRODUCT	NOMINAL DIMENSIONS	PIECES PER PROJECT	PRODUCT NO.
Rumbled Wall Fireplace Kit	40"W x 72"H	(1) 36" Stainless Steel Fireplace Insert, (1) 48" Stainless Steel Fireplace Stack, (1) Black Chimney Cap, (2) 56" Galvanized Steel (2" x 2%") Angle Iron, 231 - Rumbled Wall Rectangles, 56 - Rumbled™ Wall Squares, 23 - Cap 314 Rec (#110819), and 21 Tubes (10.15 oz.) of Concrete Adhesive	#496.FP1

WARNING: Combustion byproducts produced when using this product include carbon monoxide, a chemical known to the State of California to cause birth defects or other reproductive harm.



FIRE PIT KIT

Rekindle your outdoor living space with an outdoor Fire Pit Kit. Nothing compares with the simple, timeless appeal of a fire pit, whether it's a gathering place for family and friends or a calming outdoor haven at the end of a hectic day. A Fire Pit Kit will be a great weekend project that will bring the best of memories to you and your family.

24" Square Fire Pit Kit RUMBLED WALL™

AVAILABLE COLORS









Antique Terra Cotta

Cape Cod Blend

SPECIFICATIONS

PRODUCT	NOMINAL DIMENSIONS	PIECES PER PROJECT	PRODUCT NO.
24" Square Fire Pit Kit	Outside Diameter: 40" x 40" Inside Diameter: 24" x 24"	32 - Rumbled™ Wall Rectangles	#496-SPT

WARNING: Combustion byproducts produced when using this product include carbon monoxide, a chemical known to the State of California to cause birth defects or other reproductive harm.

ACCESSORIES



NATURAL LOOK SEALER – Water-based penetrating silicone sealer waterproofs and protects concrete, brick, masonry, pavers, and stucco surfaces. Clear sealer does not change the surface appearance. Seals from water, salts, and oils. UV Resistant.

Use For: Driveways • Patios • Walls • Sidewalks • Pre-stress panels • Retaining walls • Tunnels • Loading docks • Bridge columns • Tunnels • Curbs/steps



COMMERCIAL GRADE POLYURETHANE CONSTRUCTION ADHESIVE – High

performance, commercial grade adhesive designed for permanently bonding concrete, brick, marble, stone, wood, glass, aluminum, steel, PVC and tile.

Use For: Repairing broken concrete • Bonding retaining wall block and caps



WET LOOK HIGH GLOSS SEALER – Water-based penetrating silicone sealer waterproofs and enhances the color of concrete, masonry, brick, paver, and natural stone surfaces. Seals from acids, grease, food stains, oil, salt, and more. UV resistant

Use For: Decorative concrete • Pavers • Natural stone • Exposed aggregate • Brick • Stucco




POLYMERIC SAND - Polymeric Sand is a precise mixture of polymer binders and clean natural sand. Polymeric Sand will bond with the pavers/ stones adding strength to the joint as well as reliability to the pavement system. It is ideal for use on any paver surface such as sloping areas, driveways, patios, pool decks, sidewalks, etc.

Use For: Driveways • Sidewalks • Pool decks • Patios





GEOGRID AND EDGE RESTRAINT



AFTER - WITH SEALER





CEMENT & CONCRETE PRODUCTS™

Contact Your Local Representative for availability on the full line of QUIKRETE® products such as bagged concrete mixes, concrete repair products, and masonry products.

COLOR VARIATIONS

As in all natural materials, color in paving stones and wall stones has inherent variations. Paver and wall color is affected by the variances in the raw materials, concrete mixture, moisture content, climactic conditions, and other variations. Therefore, the colors shown are approximate representations of paver and wall colors, but should not be expected to be an exact match of what will be delivered.

THE NATURE OF EFFLORESCENCE

Another cause of color variation in paving stones and wall stones may be the natural phenomenon called efflorescence. Efflorescence, a deposit of white salts consisting of mostly calcium carbonate, may appear as a white powder on the paver or wall surface and in no way affects the structural integrity. This phenomenon occurs in all concrete and although it cannot be completely prevented from occurring, efflorescence generally will weather off and disappear over time or can be removed with cleaners at the job site.





NOTICE OF LIMITED WARRANTY: the terms of the Limited Warranty applicable to our products can be found at www.pavestone.com or can be obtained by sending a written request to c/o PAVESTONE, 5 Concourse Parkway, Atlanta, USA.

Manufactured by:

PAVESTONE 18 Cowan Drive Middleborough, MA 02346 508-947-6001 keystonehardscapes.com





©2019 The QUIKRETE Companies - Patents Pending. $\bullet~$ KHS - 3/19

QUIKRETE and its subsidiaries (collectively QUIKRETE) reserve the right to improve its products and make changes to its specification and design without notice. The information contained herein has been compiled by QUIKRETE and to the best of its knowledge, accurately represents Keystone Hardscapes products and how it may be used in the applications which are illustrated. Site conditions, including load pressures acting on the wall, soil types and drainage conditions, may vary. Final determination of the suitability of the product for the use contemplated and the manner of product use are the sole responsibility of the user. Good construction practices and local building codes require the use of an engineered design when constructing retaining walls or free-standing walls in many conditions. Structural design and analysis should be provided by a qualified engineer.